



THE BOWCROFT COLLECTION

www.thebowcroftcollection.com

Reimagined by The Ratkovich Company and designed by Rapt Studio,
The Bowcroft Collection is an exceptional 73,250 square foot creative office campus that inherits unique and dramatic bow truss structures peaking at over 30 feet high.

The project stretches horizontally across four interconnected single-story buildings, and is filled with skylights, glass roll up doors, and functional outdoor space, opening itself with abundant natural light and ample fresh air.

The Bowcroft Collection is ideally positioned in the Culver City submarket just across the street from the Hayden Tract, the epicenter of the creative industry in Los Angeles. The private and secluded campus is organically nestled against the Baldwin Hills, providing panoramic views, a peaceful environment, and unique access to nature.

SPECS & FEATURES

PREMISES

RENT

AVAILABLE/DELIVERY

TERM

PARKING

ADDRESS

STATUS

LOCATION

FEATURES

73,250 SF

\$5.75 NNN

Q2, 2024

7 - 10 Years


2.5/1,000 onsite parking with valet assist

5950 - 5978 Bowcroft St, Los Angeles, CA 90016

Under Construction

Culver City Submarket

- 4 minute drive to Downtown Culver City
- Views of the Hollywood Hills
- Access to the Culver Stairs and the Ballona Creek bike path
- Private and secluded campus
- Modern bowtruss conversion
- 14' to 30' clear heights
- Entertainment and tech epicenter of Los Angeles
- Walkable amenities





The project pays homage to the surrounding industrial aesthetic, boasting large operable overhead glass doors adorned with custom crafted metal panels, abundant skylights, and a captivating interior open-air court.



Borrowing from the industrial language of the surrounding neighborhood, a large overhead door of formed perforated panels opens to reveal the interior space and courtyard; while a large, wood clad, pivot door at the main entrance serves to welcome guests to the building.




As the central hub of the project, the courtyard is a welcoming threshold that transitions visitors from the street to the building, while its large operable doors create a seamless flow between the interior and the exterior spaces.




The project stretches horizontally across four interconnected single-story buildings filled with skylights and glass roll up doors, opening itself to abundant natural light and fresh air. Its bow truss structure peaks at a dramatic 30 feet high, beautifully adorned with remastered woodwork.



TEST FIT



5950 PRE-RENOVATION INTERIOR

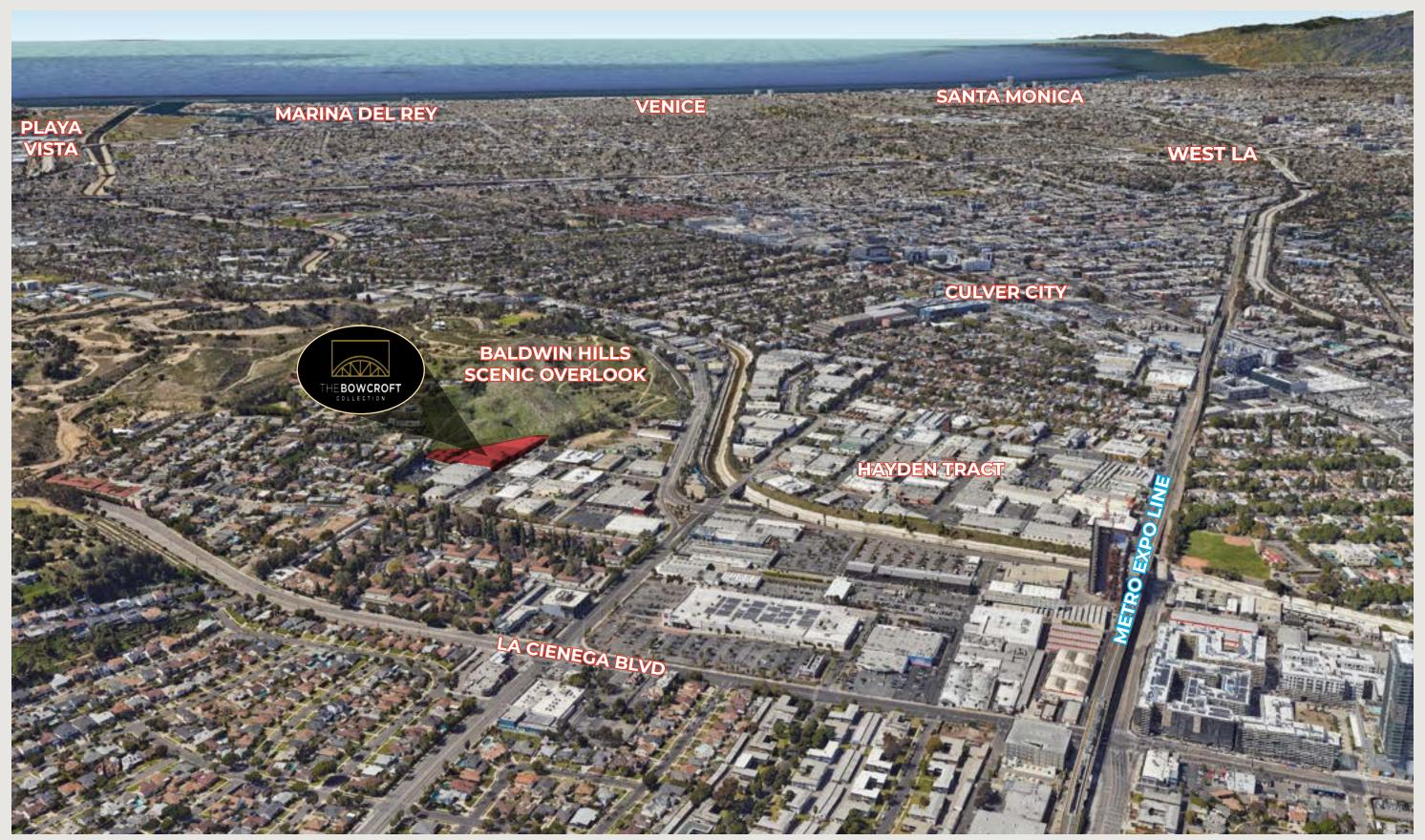


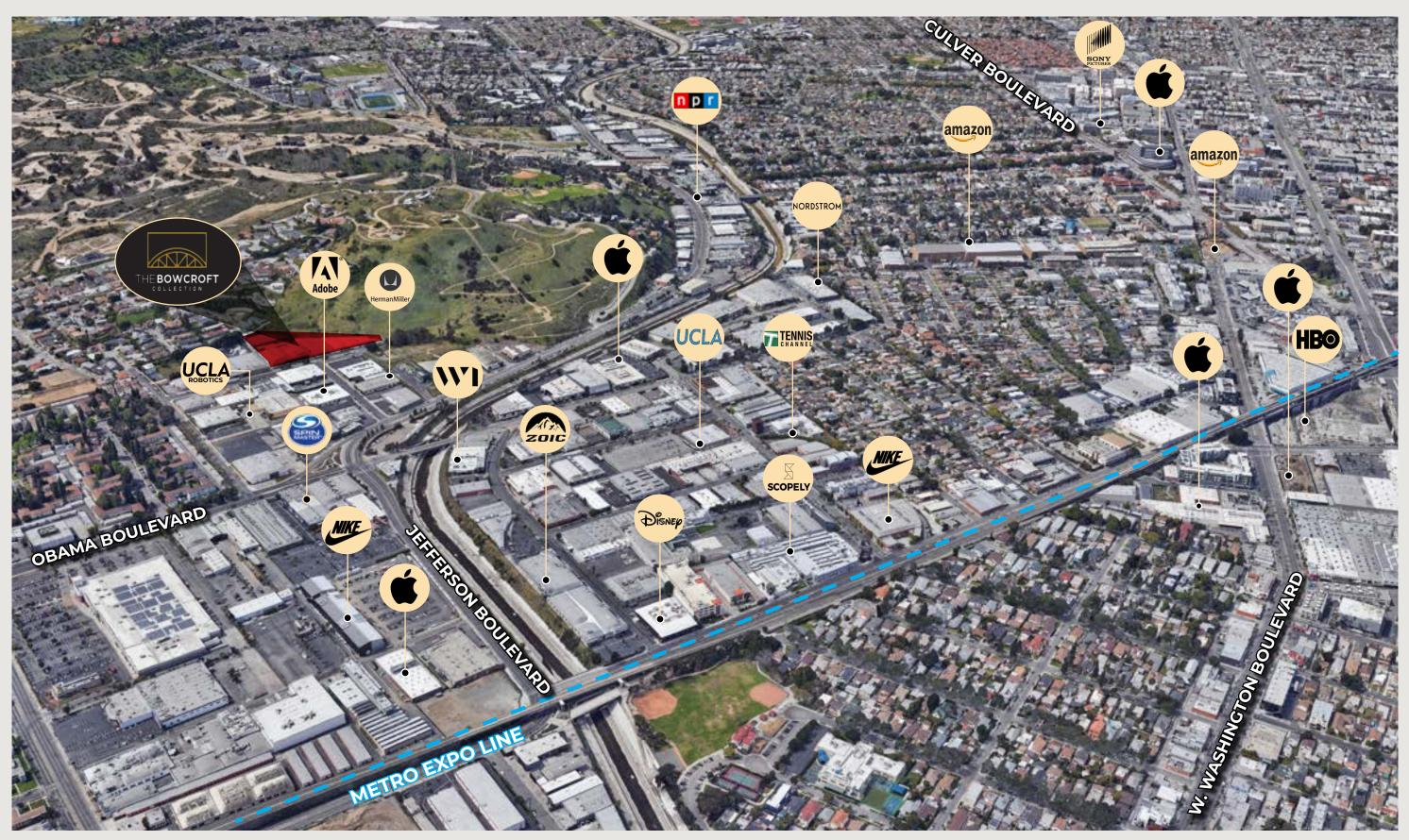












TENANTS IN THE MARKET

